SL-58 SERIES PATH LIGHT



PATH LIGHTS SL-58 SERIES

YPE

SPECIFICATIONS

CONSTRUCTION: Extruded square aluminum or brass 2.25" x 8.25"; matching cast end caps LAMP SUPPLIED: 3w 50,000 hours average rating OMNI-3 LED (-LED3) LAMP OPTION: 10,000 hours average rating 20w Xenon (-X) SOCKET: Single contact bayonet, brass nickel plated lamp socket screw shell (Ba15s); double contact bayonet base (Ba15d) for 120v, both with 200° C silicone lead wires. No socket for LED Panel models LED PANEL OPTION: 12v, 4w, 300 lumen integrated LED flat panel, warm white 3000K (-LEDP); optional cool white 5200K 320 lumen available (modify part number to -LEDP52) 12v, 2w, 150 lumen integrated LED flat panel, warm white 3000K (-LEDP2W); optional cool white 5200K 170 lumen available (modify part number to -LEDP2W52) LED PANEL LIFETIME RATING: 50,000 Hours **LED PANEL INTERNAL DRIVER*:** 4w 350mA output, 12v AC input. Voltage range of 9 to 18 volts with optimum operating range of 10 to 15 volts for consistent performance and brightness. For use with magnetic transformers only. WIRING: Black 3 foot 18/2 zip cord from base of fixture (12v only) For 25 foot 16/2 fixture lead wire add -25F to catalog number. 120v standard wiring CONNECTION: FA-05 Quick Connector (not supplied) from fixture to main cable (12/2, 10/2 or 8/2 only) 12v only MOUNTING: Two keyhole slots, two screws provided

FINISH: Aluminum - Black texture polyester powder coat. Optional finishes available Brass - Unfinished brass. Optional finishes available

*NOTE: Optional 120v to 277v drivers available. Must use junction box.

Camel

-CAM

Bronze Texture

-BRT

White Texture

-WTX

Hunter Texture

-HTX

Rust

-RST

-WIR

-WBR

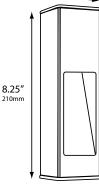
Stucco

-STU

ORDERING INFORMATION

CATALOG NO.	DESCRIPTION	LAMP	SHIP WEIGHT	
SL-58-LED3-BLT	Square Aluminum Wall Mount Light	3w Omni LED	2.0 lbs.	
SL-58-LED3-BRS	Square Brass Wall Mount Light	3w Omni LED	4.0 lbs.	
SL-58-LEDP-BLT	Square Aluminum Wall Mount Light	4w LED Panel	2.0 lbs.	
SL-58-LEDP-BRS	Square Brass Wall Mount Light	4w LED Panel	4.0 lbs.	
SL-58-LEDP2W-BLT	Square Aluminum Wall Mount Light	2w LED Panel	2.0 lbs.	
SL-58-LEDP2W-BRS	Square Brass Wall Mount Light	2w LED Panel	4.0 lbs.	







Type:		Date:
Job Name:		
Cat. No.:		
Lamp(s):		
Specifier:		
Contractor:		
Notes:		
Dubbed	Chrome	Acid Acid Black A
Rubbed Verde	Powder	Acid Acid Black A Rust Verde Treatmo
-RBV	-CPR	-BAR/CAR -BAV/CAV -BAT
		BRASS & COPPER ONLY

SL-58-CutSheet 090815

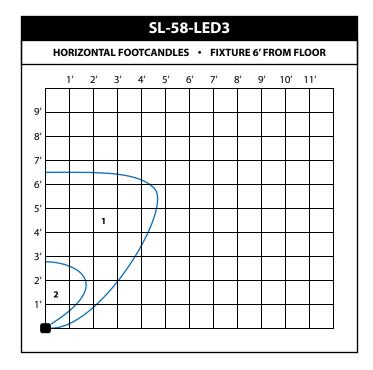
-ATV

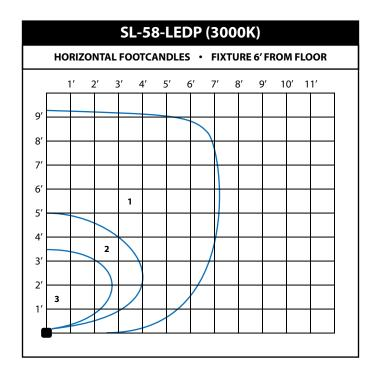
(Sta

-BLT

57mm

LIGHT DISTRIBUTIONS AND PHOTOMETRICS





ΤΥΡΕ